

# Intro to WEX Week

2025

UCAS and Higher Education

## 1A WEX Week

- 1A Work Experience (WEX) Week takes place 2nd 6th June 2025.
- You will use the Unifrog Placements tool for everything related to your 1A WEX Week plans.
- Plan now think about where you'd like to do WEX which links to your career aims, and who can help you find a placement (friends, family, local & national employers). The earlier you start looking, the more chance you'll have of securing your ideal WEX opportunity.

Deadline 24th March 2025

## Why WEX Week?

- WEX Week is compulsory for all 1A students
- It forms part of the conditions for progression into your 2<sup>nd</sup> year of studies at Collyer's (along with passing your transfer exams)
- Work experience is beneficial for all students, regardless of your progression pathway (university, apprenticeship or employment)
- Future employers (including those down the line) will want to hear about how you have added 'value' to your employability skills, what experiences you have had, and how these relate to your career aims.



### **Benefits of WEX**

- Discover the career that's right for you: Get valuable insights into what it's like to work in industries that you're considering a career in, so that you can decide which is the best for you.
- Real work with real teams: Work on projects and assignments to show future employers what you have done and can do.
- **Demonstrate your interest:** You will be able to prove that you've given your options some thought and that you're passionate about your chosen career path.
- Universities want to hear about relevant WEX in your personal statements!

UCAS and Higher Education



### **Benefits of WEX**

- Make contact with professionals: Meet professionals within your chosen field and learn from them.
- Build your career profile and stand out from the competition: You
  can reference work experience on your CV and UCAS Personal
  Statement to look attractive to employers and universities.
- Gain advantage at interview: Work experience makes you more successful in applications and interviews. Employers use competency-based questions at interview, which take the form of "Tell me about a situation when you have demonstrated X skill."

UCAS and Higher Education

## Work Experience is not.....

Your part time job — WEX must be an opportunity to gain new experiences not provided by your current part time job. Universities and employers want to see aspirational WEX on applications, so branch out and try something different and challenging.

Paid work – you cannot be paid for taking part in WEX.

An opportunity to take 'time out' – WEX Week is not the chance for you to take a week off college. It is an essential part of your 1A programme of study, along with your curriculum subjects, prostudy and enrichment.

Optional – students can't opt out of WEX Week.

## Option 1 – self-sourced in person WEX

- You can source and organise your own 'in-person' work experience by contacting employers directly.
- Research local businesses and employers.
- Ask friends and family.
- Look at the <u>WEX Week pages on Careers SharePoint</u> for support with successfully sourcing and securing 'in-person' WEX.
- Follow the guidance documents, along with email and letter templates, on the WEX Week pages for contacting employers and workplaces.
- You will need to record your in-person WEX plans on **Unifrog Placements** following the instructions in the WEX Week information pack (emailed to you and your parent/carers this week).

## **Option 2 – Collyer's Virtual Internship**

- You can sign up for the Collyer's Internship a 3 day live online programme of WEX events and activities, provided by 8billionideas (more information to follow later this term).
- The Collyer's Internship costs £39 for all 3 days
- Students who complete the Internship will receive certification of completion from 8billionideas.
- Find out more about the Collyer's Internship on Careers SharePoint here.
- Book and pay £39 for your Internship place on MyProgress Shop, Wares. Guidance on making payments can be found on MyProgress Shop.
- No need to record this on Unifrog Placements. Once you've paid, just wait to be contacted nearer the time with specific details of the 3-day schedule and how to join the Internship remotely.

UCAS and Higher Education

## What do you need to do now?

#### **Option 1 – self-sourced in person WEX:**

Follow all guidance in the remainder of this presentation and in the WEX Week information pack (will be emailed to you). Record your WEX plans on Unifrog by 24th March 2025.

#### **Option 2 – Collyer's Virtual Internship:**

Pay £39 into your MyProgress Shop account and buy the 3-day package in Wares section by 24th March 2025.



## What do you need to do now?

- Research the 2 options using the <u>WEX Week pages on Careers SharePoint</u> site AND the <u>WEX Week</u>
  information pack which will be emailed to you this week.
- Discuss the 2 options with your parent/carer they will receive WEX Week information via email.
- Decide which of the 2 WEX options you are going to do.
- TAKE ACTION this term! Don't leave it or the best WEX opportunities may already be taken.


#### Then either:

**Option 1.** Contact an employer and agree on an 'in-person' WEX placement using the support documents available on Careers SharePoint. When you have agreement with an employer, then record your plans immediately on the Unifrog Placement Tool using the **WEX Week information pack** which will be emailed to you this week.

#### OR

**Option 2.** Pay and book for the Internship on Shop (no further action needed at the moment – you will be contacted with final details nearer the time). **You must still register with Unifrog today though.** 

## Option 1 – recording self-sourced in person WEX on Unifrog Placements by 24<sup>th</sup> March



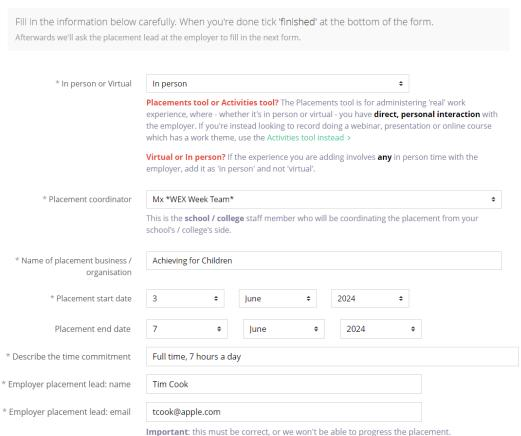


- Sign up to Unifrog using lan's instructions.
- Access the 'Placements' tool in 'Exploring pathways'.
- Read the WEX Week
   information pack emailed to
   you by RJA this week.

## Option 1 – recording self-sourced in person WEX on Unifrog Placements by 24<sup>th</sup> March

#### Student initial form


You're adding a **Student initial form** for a placement



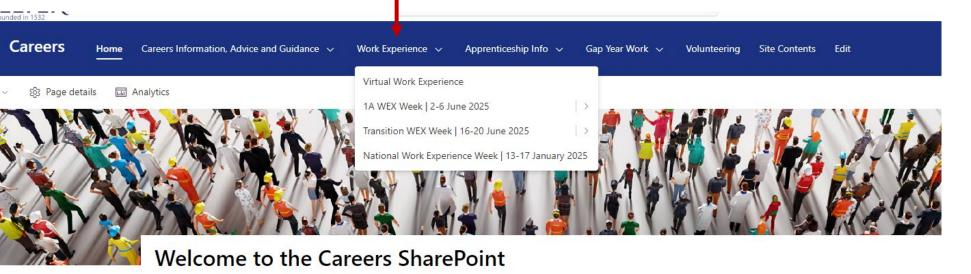
- It's really important that you complete the Placement form correctly.
- You'll be emailed a WEX Week
   information pack this week— it is
   essential that you follow the content
   carefully when filling in the Student
   initial form.
- Incorrect information may result in your WEX plans being delayed or cancelled.

UCAS and Higher Education

Find the Careers SharePoint site on Student Common Room and 'follow' it by clicking on the star (top right).



Access all information & guidance documents on the WEX Week pages.



## Deadline for recording in person WEX on Unifrog Placements Tool

## 24<sup>th</sup> March 2025

This feels like ages away!

It's not....time goes quickly and so do all the best WEX placements.

Don't be that student who leaves it all to the last minute and can't find a placement they really want. WEX placements get snapped up quickly by eager students – be one of them!

Follow the guidance in the WEX Week information pack.

UCAS and Higher Education

## Any further questions?

## **Need additional** support?

Sarah and Julie run a Careers and WEX Drop-in session Tuesdays 1:20 – 2:05pm

**Careers Office L001** 

## **CAREERS &** WORK EXPERIENCE





- · Careers Advice & Guidance
- · Support with option choices
- · Personal statement support
- UCAS application support
- · Morrisby careers matching
- Apprenticeship information
- · CV's, cover letters & preparing for interviews

Sarah Tillier Work Experience Co-ordinator

- · Reflecting on your interests and researching work experience placements
- · How to reach out to employers
- · Your online profile and personal brand
- · Preparing for work experience
- · Your Health & Safety at work



Every Tuesday 13:20-14:05



Careers Office L001

See the Careers SharePoint for further information